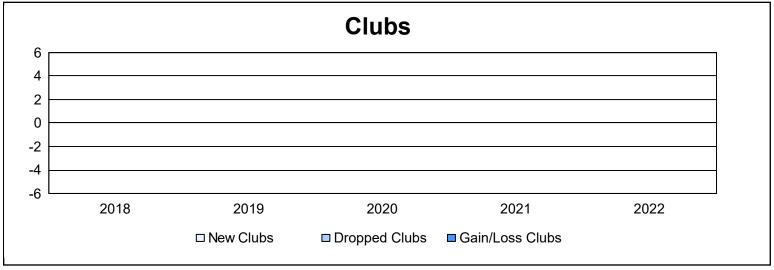
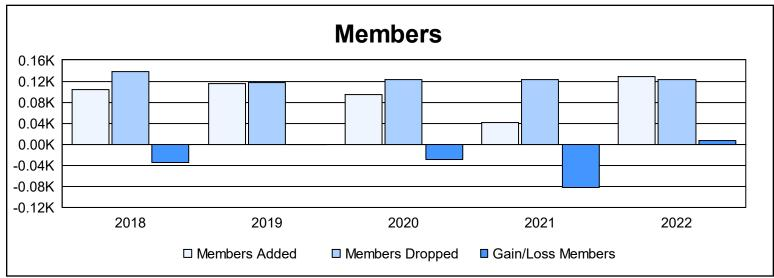
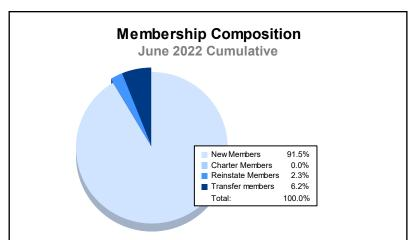
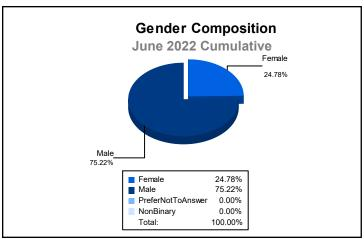
District 108TA1 As of June 2022 Cumulative

Year	New Clubs	Dropped Clubs	Gain/ Loss Clubs	New Members	Charter Members	Reinstate Members	Transfer Members	Total Member Added	Total Members Dropped	Gain/ Loss Members
2017-2018	0	0	0	96	0	4	3	103	138	-35
2018-2019	0	0	0	105	0	3	8	116	117	-1
2019-2020	0	0	0	91	0	0	3	94	123	-29
2020-2021	0	0	0	36	1	4	0	41	123	-82
2021-2022	0	0	0	118	0	3	8	129	122	7
Average	0	0	0	89	0	3	4	97	125	-28









MBR0065 Page 2 of 2 10/11/2022 7:46:39AM